Overview of Hospitality & Tourism Industry in India

Amit Malik

ABSTRACT

The hospitality and tourism division is among the main 10 segments in India to draw in the greatest Foreign Direct Investment (FDI). The Indian tourism and accommodation exchange has risen as one of the key variables of development among the administrations division in India. Tourism in India has critical potential considering the rich social and authentic legacy, assortment in environment, territories and spots of regular excellence spread the nation over. Tourism is additionally a possibly vast business generator other than being a huge wellspring of remote trade for the nation. Accommodation and Tourism in India has noteworthy potential considering the rich social and authentic legacy, assortment in environment, landscapes and places of normal magnificence spread the nation over. Hospitality and tourism is likewise a possibly substantial business generator other than being a critical wellspring of outside trade for the nation. These segments assume an essential part in business era and financial development of the nation. It is acknowledged as the solid motor for comprehensive social monetary advance at worldwide level through its forward and in reverse linkages and capacity to make work in the economy. These areas have a high business potential with roughly 90 employments creation for each Rs. 10 lakhs of speculation. There is high degree for bottomless work era and related exercises as convenience ventures, nourishment situated tasks, entertainment parks and water sports and so forth.

Keywords: Foreign Tourist Arrivals (FTA), Gross Domestic Product (GDP), trade etc.

INTRODUCTION

The expression "hospitality" alludes to the cheerful and kind gathering and excitement of visitors or outsiders, either socially or monetarily. Indians are known over worldwide for their hospitality 'Atithi Devo Bhavah' ('Guest resembles a God'). It has been our saying from antiquated time. It is a direct result of this legacy that India, with its various lodgings, has been considered as one of the world's driving cordiality settings. Tourism and hospitality segment is one of the biggest business generators in India and far reaching development of the less-advantaged areas of the general public and neediness destruction. The principle goal of the tourism strategy in India is to position tourism as a noteworthy motor of monetary development and saddle it's immediate and multiplier impact on business and destitution destruction in a maintainable way by dynamic investment of all fragments of the general public. Aside from Marketing and advancement, the concentration of tourism improvement designs is likewise on incorporated advancement of tourism foundation and offices through powerful association with different partners. The part of Government in hospitality and tourism advancement has been recharacterized from that of a consistent to that of an impetus.

The Government of India propelled the e-Tourist Visa on 27.11.2014. Amid January-December, 2015 an aggregate of 4,45,300 vacationer landed on e-Tourist Visa. This administration will be accessible on the current toll free number 1800111363 or on a short code 1363 [1].

Intensification of foundation is the way to the extension of tourism segment. The real segment of the Ministry's costs on arranged plans goes into the change of value framework identifying with tourism at different traveler goals and circuits spread around the States/UTs. The Government of India has propelled two new plans; Swadesh Darshan and PRASAD in a Mission Mode. The wide goals of the Swadesh Darshan conspire are to create circuits having visitor potential in an arranged and joined improvement of framework in the recognized topic. Based circuits, advance social and legacy estimation of the nation, upgrade the vacationer allure by creating world class framework in the circuit goal, take after society based improvement and professional poor tourism approach, advance nearby expressions, social, crafted works,

cooking and so on. Other than goals under Swadesh Darshan Scheme, the National Mission on Pilgrimage Rejuvenation and Spiritual Augmentation Drive (PRASAD) plot likewise means to accomplish the goal of incorporated advancement of journey goals in an arranged, organized and maintainable way to give finish religious tourism experience and outfit journey tourism for its direct and multiplier impacts on business era and financial improvement. Amid 2014-15 the Ministry has endorsed a measure of Rs 150.77 Crore and Rs.1330.82 crore under the plans of PRASAD and SWADESH DARSHAN individually [2].




Figure 1: Back view of Taj Mahal in India



The administration of Bharat conjointly gives cash help to Central Agencies. The objective is to ensure accommodation and tourism framework advancement through Central cash help of the Ministry by the Central organizations like archeological Survey of Bharat, Port Trust of Bharat, ITDC, Ministry of Railways, and so forth. Joined Nations office possesses the benefits.

With a perused to introduce a considerable measure of straightforwardness and answerableness, this Ministry has presented on-line arrangement of getting, process and passing on/allowing endorsements for building venture, structure characterization/renaming remaining to working buildings and venture level endorsement for lodging underneath development. This on-line strategy has conjointly been coordinated with installment course [3].

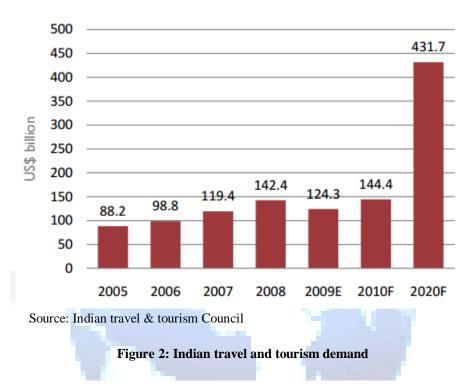
Service of tourism has happened upon an online principally based Public Delivery System for acknowledgment of the Travel Trade Service providers without breaking a sweat the strategy for filling applications by the Travel Trade Service providers looking for acknowledgment from this Ministry and conjointly to introduce straightforwardness in conceding the endorsements. It's been the attempt of this Ministry to put in situ an arrangement of training and talented instruction, with vital foundation bolster, fit for producing work force OK to fulfill the needs of the touristy and welcome exchange, each quantitatively and subjectively.

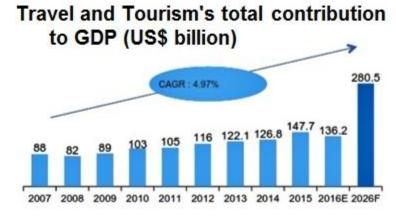
The Ministry of tourism can dispatch a portable application known as Swachh Paryatan in Gregorian schedule month one year from now, which can let visitors to report unattended rubbish heaps at various voyager goals the nation over. The ASI nodal officer can refresh the information on finishing of the assignment so the framework will send SMS to the offended party that his/her grievance has been gone to with progress [4].

Role:

The exercises of this Ministry spin round the origination of staying the nation as a 365 days' explorer goal. Further, situating welcome & touristy as a huge motor of monetary process and bridling its direct and multiplier figure affect

on work and money related condition decimation in an extremely property way by dynamic cooperation of all portions of the general public is that the principle goal of the touristy strategy of province of Bharat. Welcome & Damp; touristy segment is one in everything about greatest work generators inside the Country and it assumes a horrendously crucial part in advancing far reaching development of the less special areas of the general public and budgetary condition demolition. But advancing and advancement, the fundamental focus of touristy improvement designs is also on incorporated advancement of touristy foundation and offices through successful association with various partners. The part of state in touristy improvement has been re-characterized from that of a controller thereto of an impetus. Indian welcome exchange appreciates second place inside the slash hack developing touristy market inside the world. it's been measurable that Indian welcome exchange is most likely going to develop at a rate of eight.8 for every penny between years 2007 to 2015. It might twofold the measure of marked building rooms from a 100,000 and should conjointly include more than three hundred structure properties. It had measurable fifty 5000 rooms inside the year 2013 [5].





Source: World travel & tourism Council

Figure 3: Indian travel and tourism total contribution to GDP

International Journal of Enhanced Research in Management & Computer Applications, ISSN: 2319-7471 Vol. 4 Issue 2, February-2015, pp: (10-14), Impact Factor: 1.296, Available online at: www.erpublications.com

- Tourism in India accounts for 7.5 per cent of the GDP and is the third largest foreign exchange earner for the country
- The tourism and hospitality sector's direct contribution to GDP in 2015, is estimated to be US\$47 billion
- The direct contribution of travel and tourism to GDP is expected to grow at 7.2 per cent per annum, during 2015 25, with the contribution expected to reach US\$160.2 billion by 2026 [6].

CONTRIBUTION OF TOURISM IN THE COUNTRY

Table 1: Foreign Tourist Arrivals in India and Fees From Tourism For The Years 2000 To 2015:

Year	Foreign Tourist Arrivals (in nos.)	Percentage Change Over Previous Year	Foreign Exchange Earnings (Rs. Crore)	Percentage Change Over Previous Year	Foreign Exchange Earnings (Million US\$)	Percentage Change Over Previous Year
2000	26,49,378	6.7	15,626	20.6	3,460	15.0
2001	25,37,282	(-)4.2	15,083	(-)3.5	3,198	(-)7.6
2002	23,84,364	(-)6.0	15,064	(-)0.1	3,103	(-)3.0
2003	27,26,214	14.3	20,729	37.6	4,463	43.8
2004	34,57,477	26.8	27,944	34.8	6,170	38.2
2005	39,18,610	13.3	33,123	18.5	7,493	21.4
2006	44,47,167	13.5	39,025	17.8	8,634	15.2
2007	50,81,504	14.3	44,360	13.7	10,729	24.3
2008	52,82,603	4.0	51,294	15.6	11,832	10.3
2009	51,67,699	(-)2.2	53,700	4.7	11,136	(-) 5.9
2010	57,75,692	11.8	64,889	20.8	14,193	27.5
2011	63,09,222	9.2	77,591	19.6	16,564	16.7
2012	65,77,745	4.3	94,487	21.8	17,737	7.1
2013	69,67,601	5.9	1,07,671	14.0	18.445	4.0
2014	76,79,099	10.2	1,23,320	14.5	20.236	9.7
2015	80,27,133	4.5	1,35,193	2.6	21.071	-4.1

The year 2015 witnessed a growth of 4.5 % in Foreign Tourist Arrivals (FTAs) in India; this growth is equivalent to the medium growth rate of 4.5 % witnessed in International Tourist Arrivals, globally1. FTAs during 2015 were 80.27 lakh as compared to the FTAs of 76.79 lakh during 2014. The Foreign Exchange Earnings (FEEs) from tourism in rupee terms during 2015 were Rs.1, 35,193 crore with a growth of 9.6 %. FEEs from tourism in rupee terms during 2015 were Rs.1,35,193 crore with a growth of 9.6% as compared to the FEE of Rs.1,23,320 crore during 2014. The FEEs from tourism in terms of US dollars during January- December 2015 were US\$ 21.071 billion as compared to US\$ 20.236 billion during January- December 2014 [6-7].

Foreign arrivals are rising

- Over 7.1 million foreign tourists arrived in 2015 (January to November).
- Foreign tourist arrivals increased at a CAGR of 7.1 per cent during 2005–25.
- By 2025, foreign tourist arrivals in India are expected to reach 15.3 million, according to the World Tourism Organisation.

Vol. 4 Issue 2, February-2015, pp: (10-14), Impact Factor: 1.296, Available online at: www.erpublications.com

Table 2.	Contribution	of Tourism	in India
Table 4.	V 401111 11011111011	OI I OHI ISHI	III IIIUIA

Year	Year Country (%) Contribution of Tourism in GDP of the Country (%)			Contribution of Tourism in Employment of the Country (%)		
	Direct	Indirect	Total	Direct	Indirect	Total
2009-10	3.68	3.09	6.77	4.37	5.80	10.17
2010-11	3.67	3.09	6.76	4.63	6.15	10.78
2011-12	3.67	3.09	6.76	4.94	6.55	11.49
2012-13	3.74	3.14	6.88	5.31	7.05	12.36

As this table show the contribution of tourism in GDP of the country was directly 3.68% in the year 2009-10 which rose upto 3.74% till 2012-13 and indirectly its contribution was 3.09% in the year 2009-10 and it rose upto 3.14% in 2012-13.

This table also evident the contribution of tourism in employment as it was totally 10.17% (both direct and indirect) in the year 2009-10 and it showed a good position in the year 2012-13 by increasing upto 12.36% [8-9].

India's travel and tourism exchange has colossal development potential. The medicinal tourism advertise in India is anticipated to achieve US\$ 3.9 billion in estimate having developed at a CAGR of 27 for each penny throughout the most recent three years. Likewise, inflow of restorative vacationers is required to cross 320 million by 2015 contrasted and 85 million out of 2012. The tourism exchange is likewise anticipating the extension of E-visa conspire which is required to twofold the visitor inflow to India. Rating organization ICRA ltd gauges the income development of Indian lodging exchange fortifying to 9-11 for every penny in 2015-16. India is anticipated to be the quickest developing country in the wellbeing tourism part in the following five years, timing more than 20 for every penny picks up yearly through 2015 [10].

CONCLUSION

Hospitality and Tourism part is one of the biggest work generators in the Country and it assumes an extremely critical part in advancing comprehensive development of the less advantaged segments of the general public and neediness destruction. The lodging exchange India is experiencing an energizing stage. One of the significant explanations behind the expansion popular for lodging rooms in India is the blast in the general economy and high development in divisions like Information Technology, Telecom, Retail and Real Estate. Rising securities exchange and new business openings are additionally pulling in crowds of outside financial specialists and global corporate explorers to search for business openings in India's rising white collar class and expanding expendable wages has kept on supporting the development of residential and outbound tourism. Add up to outbound excursions expanded by 8.7 for every penny to 19.9 million out of 2015. Inbound visitor volume developed at a Compound Annual Growth Rate of 6.8 for each penny amid 2010-15.

REFERENCES

- [1]. Hospitality insights, (2012); "Confederation of Indian trade, PricewaterhouseCoopers' Hospitality and Leisure
- [2]. Singh &Mulla (2011), "Management of Tourism in India", Madhav books publication, 2011, First edition, Gurgaon(Haryana)
- [3]. Government of India, Annual Report 2001—2002, India Tourism O'Brien, L. and Jones, C. (1995), "Do rewards really create loyalty", Harvard Business Review, May-June, PP. 75-82
- [4]. Knowles, T. (1996), "Corporate Strategy for Hospitality, Longman, Harlow
- [5]. Adrian Palmer, Una McMahon-Beattie, Rosalind Begs(2000), "A structural analysis of hotel sector loyalty programmes" International Journal of Contemporary Hospitality Management 12/1 PP. 54-60
- [6]. Results-Framework Document for Ministry of Tourism (2012-2013)
- [7]. Madanlal(2007), "Financial Performance in Hotel Trade" Kanishka Publisher, Distributors, First Edition, 2007 New Delhi
- [8]. Kannan, (2005), "Hotel Trade in India", Deep & Deep publications Pvt Limited, 2005, New Delhi.
- [9]. Tan, K.C., Lyman, S.B., and Wisner, J.D., 2002. "Supply chain management: a strategic perspective", International Journal of Operations & Production Management, 22 (6), 614–631.
- [10]. Trent, R. and Moncza, R., 1999. "Achieving world-class supplier quality. Total Quality Management", 10 (6), 927–939.